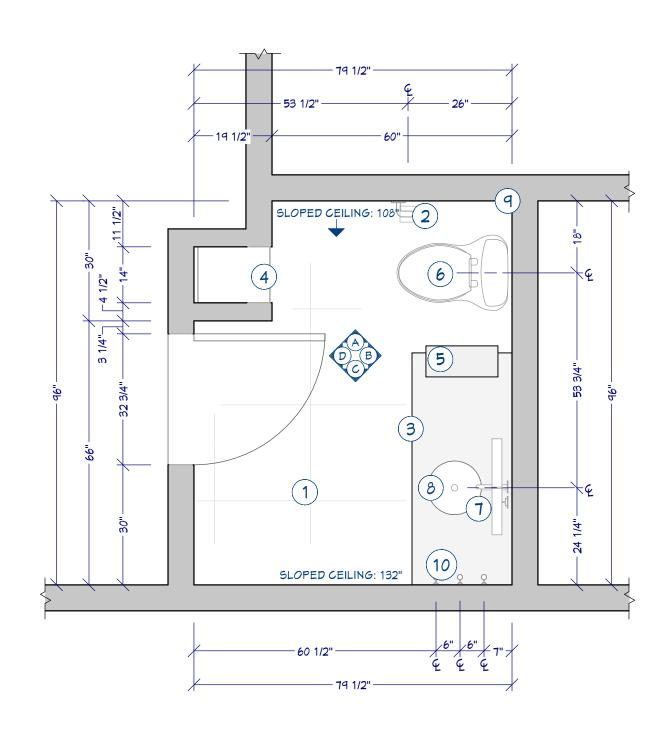


NKBA STUDY GUIDE: POWDER ROOM

design by:
Lori Carroll - Lori Carroll Associates







FLOOR PLAN

1/2" = 1'

FLOOR PLAN SPECIFICATION:

- (1) SLIP RESISTANT FLOORING BRAND ABC; 23 3/8" × 23 3/8" TILES
- 2) TISSUE HOLDER BRAND ABC; MDL. 123
- (3) GRANITE COUNTER BRAND ABC; 12" SQUARE MITERED EASED EDGE
- CUSTOM TEAK WALL CABINET
- CUSTOM STAINLESS STEEL COUNTER SUPPORT
- (6) TOILET BRAND ABC; MDL. 234
- WALL MOUNT FAUCET BRAND ABC; MDL. 345
- UNDERMOUNT SINK BRAND ABC; MDL. 123
- TEAK WALL TREATMENT; 2" × 12" TILES
- TOWEL RINGS BRAND ABC; MDL. 234



Lori Carroll Lori Carroll Associates

PROJECT DESCRIPTION: NKBA Study Guide:

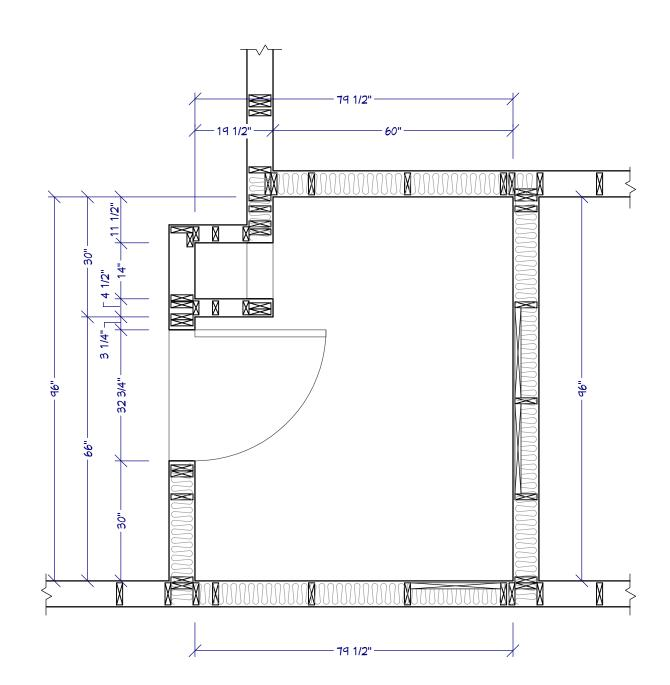
Powder Room

FLOOR PLAN

SCALE: SEE VIEW

DATE:

B-1 8/1/2017



CONSTRUCTION LEGEND:





BLOCKING FOR COUNTER 34" AFF

SOUND INSULATED WALLS

CONSTRUCTION PLAN

1/2" = 1'



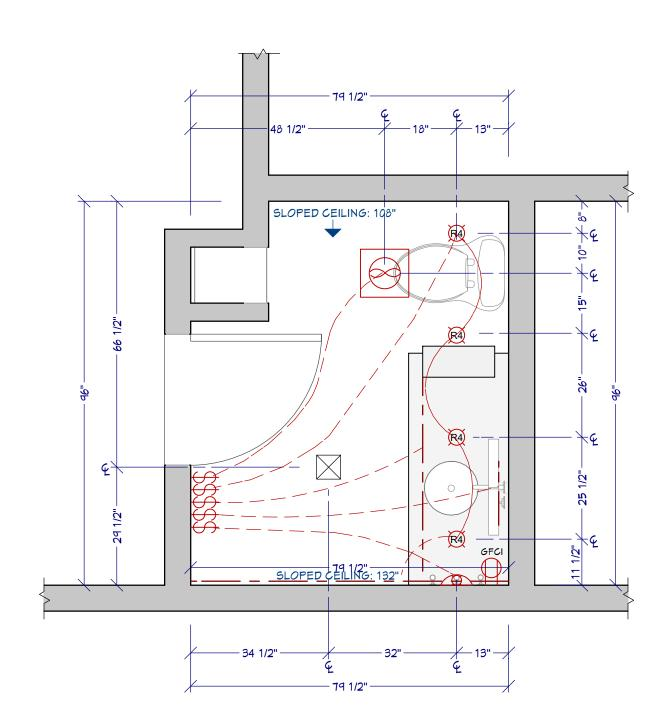
PROJECT DESCRIPTION:

SCALE: SEE VIEW DATE:

B-2 8/1/2017

Lori Carroll NKBA Study Guide: CONSTRUCTION Lori Carroll Associates Powder Room PLAN





MECHANICAL PLAN

1/2" = 1'

MECHANICAL LEGEND:

4" RECESSED LIGHT

SONNEMAN SCONCE; 3662.23

- MAC L.E.D. TAPE LIGHT

EXHAUST FAN; 80CFM

SINGLE POLE SMITCH

GROUND FAULT CIRCUIT INTERRUPTER

HVAC SUPPLY

ALL SMITCHES AND RECEPTACLES ARE MOUNTED 48" AT TOP OF SWITCH PLATE ABOVE FINISHED FLOOR (AFF) UNLESS OTHERWISE NOTED



Lori Carroll Lori Carroll Associates NKBA Study Guide:

Powder Room

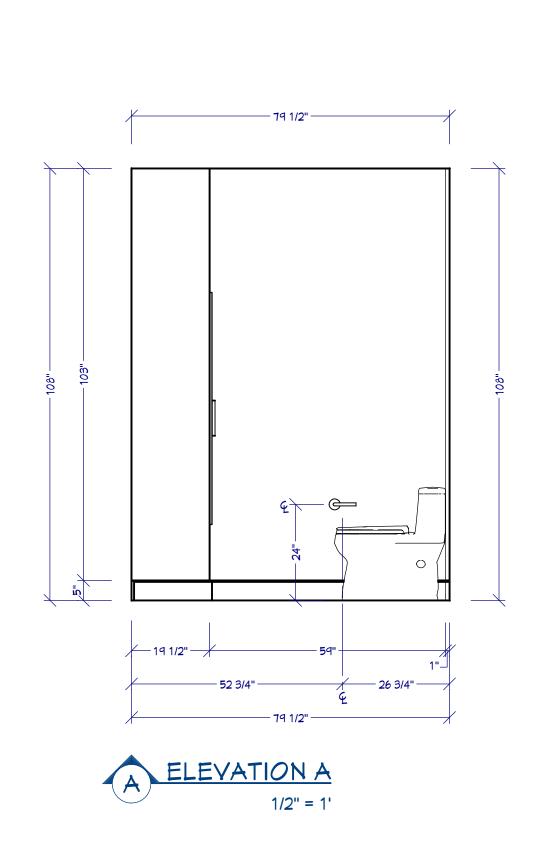
MECHANICAL PLAN

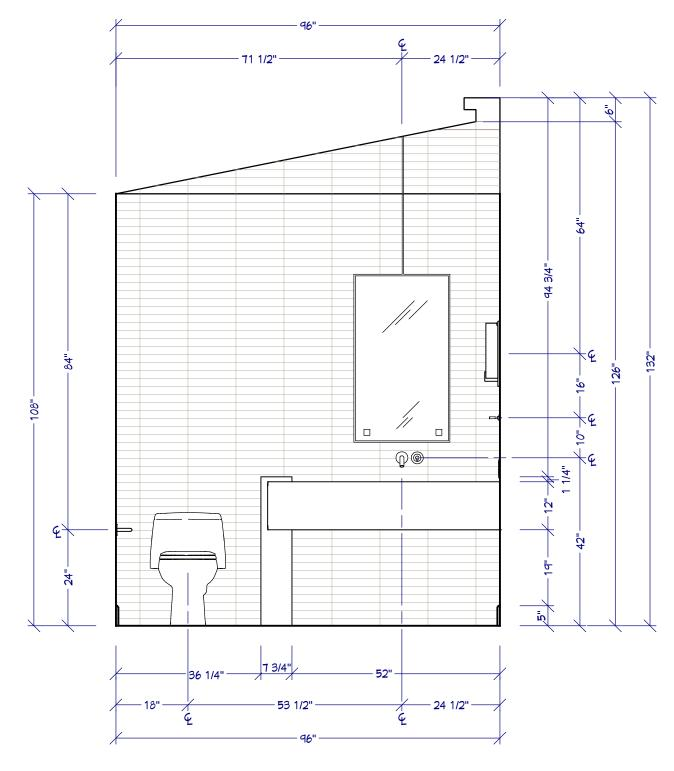
SCALE: SEE VIEW

DATE:

B-3 8/1/2017











PROJECT DESCRIPTION: NKBA Study Guide:

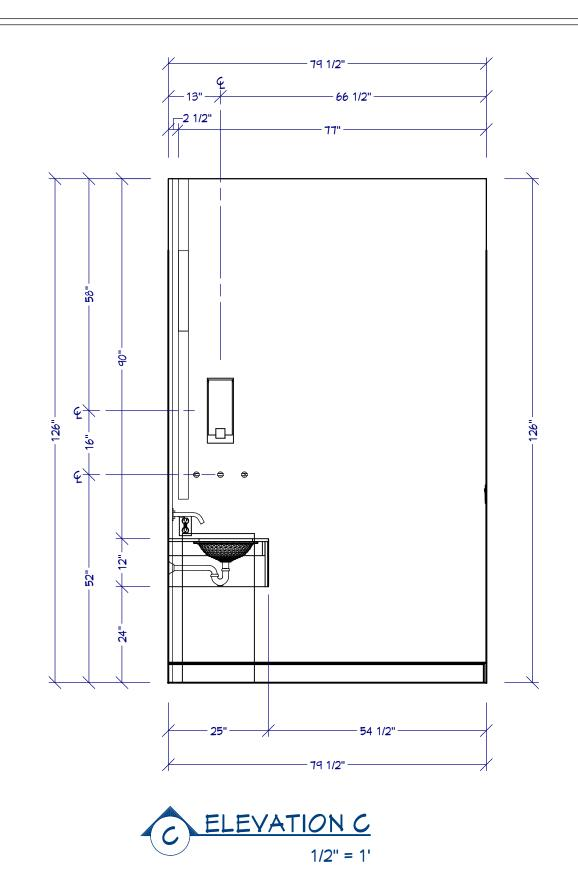
Powder Room

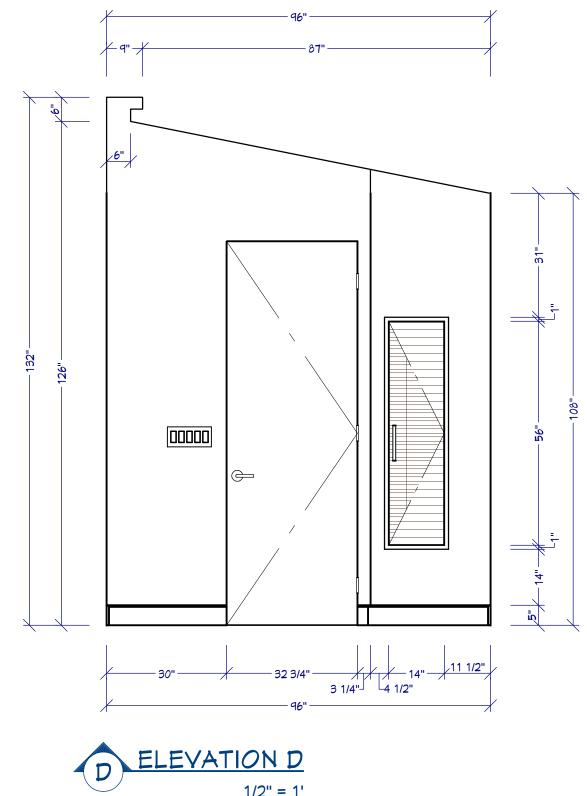
ELEVATIONS

SCALE: SEE VIEW DATE:

B-48/1/2017











PROJECT DESCRIPTION:

SCALE: SEE VIEW DATE: B-5

Lori Carroll Chief Architect Software Lori Carroll Associates NKBA Study Guide: Powder Room

ELEVATIONS

8/1/2017



PERSPECTIVE WATERCOLOR NO SCALE

Chief Architect Software

chiefarchitect.com
800.482.4433

Lori Carroll
Lori Carroll Associates

NKBA Study Guide: Powder Room

PERSPECTIVE

SEE VIEW

8/1/2017

B-6



